# Locality baseline

# **CENTRAL BARNSLEY**

# Purpose

The locality profiles have been produced to –

- Support shared understanding of the health and care needs and experiences of local people
- Provide insights into how people are currently using health services and their outcomes
- Help to identify opportunities for collaborative working within and across localities

The current profiles are a first attempt to provide meaningful and useful information to inform local planning and delivery. Please tell us how they can be improved.

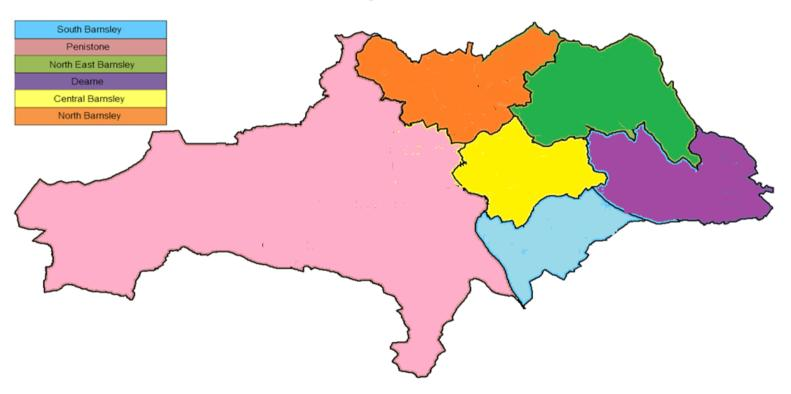
# Limitations

• The primary and community care localities are not fully aligned to the local authority area council geographies. For example in Dodworth and Old Town, the main GP providers are part of the Penistone locality whereas the council wards are part of the Central Barnsley area council. Public health data, for example rates of obesity and smoking, is based on council wards whereas the disease prevalence date (QOF) and hospital episode data (SUS) is based on GP registered lists.

Key for tables			
Highlighted	Data based on local	Not highlighted	Data based on GP
	authority population		registered list

 Patient level data is not matched across different health and care providers so provides limited information around how patients use and move through the system as a whole

# Barnsley localities



#### **DEMOGRAPHICS**

#### Data sources

NHS Digital Number of Patients Registered at a GP Practice

ONS mi-year estimate of total resident population 2014

Black and minority ethnic population and pensioners living alone Census 2011

Long term unemployment,

crude rate per 1000 working age population who have been claiming for more than 12 months, NOMIS 2015/16

GCSE
Achievement,
Department for
Education 2013/14

Patients registered at a GP practice (2017) 44,632		Resident population (2016) 44,821	
Ashville Medical Centre	Dove Valley Practice	Central Kingstone	
Kakoty Practice	Park Grove Surgery	Worsborough	Stairfoot
The Grove Medical Practice			
Black and minority ethnic population	Number of 65yrs+ living alone	■ Central ■	Barnsley England
3.5%	35%	85yrs+	

Highest in Barnsley

Rate of long term unemployment

11.1%

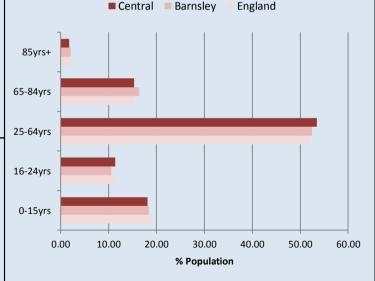
Highest in Barnsley

Highest in Barnsley

5 GCSEs A to C including maths and English

46.8%

Below overall for Barnsley



### **POPULATION HEALTH**

Data sources  Life expectancy at Birth, ONS, 2009-2013  General health and limiting long term illness or disability,	Life expectan Life expectancy Healthy life expectan Health life expectancy	female <b>81.3</b> cy male	National 79.4 83.1 63.5 64.8	78.1 81.6 58.4 59.7	General health bad or very bad  8.8%  Higher than Barnsley overall	Limiting long term illness or disability  24.5%  Lower than Barnsley overall
Census 2011  Obese children (Year 6), National Child	Obese children (year 6)	Obese adults	Health eat	ing adults	Smoking prevalence (adults)	Diabetes (type 1)
Measurement Programme, HSCIC 2012/13-2013/14	21% Higher than Barnsley overall	28.8%	19.	4%	25.2%*	2,599 (7.19%) Second lowest in Barnsley
Under the control of						·
16+ with a BMI of 30+ and Health	Learning disabilities	Mental health	Depre	ssion	Dementia	Asthma
eating adults, % aged 16+ that	292 (0.66%)	436 (0.98%)	3,625 (	8.14%)	381 (0.86%)	2,660 (5.97%)
consume 5 a day, estimates 2006-2008	Highest in Barnsley	Highest in Barnsley			Highest in Barnsley	
PHE <b>[</b>						
Smoking prevalence, Annual Population	Hypertension	Atrial fibrillation	Heart f	ailure	Coronary heart disease	COPD
Health Survey, 2016 PHE	7,419 (16.66%)	884 (1.99%)	466 (1	.05%)	2,143 (4.81%)	1,689 (3.79%)
Prevalence of health	Highest in Barnsley	Second lowest in Barnsley	Second highes	t in Barnsley	Highest in Barnsley	Second highest in Barnsley

conditions, QOF 2015-16

<sup>\*</sup>Reported by area council rather than wards aligned to CCG localities

## **CARE QUALITY**

#### Data sources

Overall patient satisfaction, GP patient survey published July 2017

ED attendance, outpatients, electives and emergency admission data, hospital secondary use services (SUS) data 2016-17 calculated using the GP weighted list

Mortality, Standardised Mortality Rate+, ONS, 2010-2014

Overall patient satisfaction with their GP	Overall patient satisfaction with community services
83%	

ED attendance rate Per 100	Unplanned admissions per 1,000	Care home bed days per hospital admission	Planned hospital admissions per 1,000	Emergency readmission rate	
34	105.3	464.5	148.49	25.3%	
Highest in Barnsley	Highest in Barnsley	Second lowest in Barnsley		Highest in Barnsley	

Unplanned admissions	Unplanned hospital admissions	Unplanned admissions
for CVD per 1,000	for diabetes per 1,000	for COPD per 1,000
7.61 1.02		4.38
	Highest in Barnsley	Highest in Barnsley

Under 75 mortality –	Under 75 mortality for	Under 75 mortality -	Deaths from
CHD	<ul> <li>circulatory disease</li> </ul>	cancer	respiratory disease
129.6	128.9	113.1	158.8
Below overall for Barnsley			Above overall for Barnsley

### **FINANCE**

#### **Data sources**

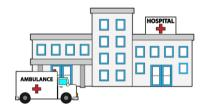
Secondary care spend data based on the GP weighted list calculated using, hospital secondary use services (SUS) data 2016-17 Total secondary care spend per patient

£480.28

Outpatient spend per patient	Elective spend per patient (inpatient and day case)	Emergency department spend per patient	Emergency admission spend per patient
£130.55	£141.78	£36.53	£171.39
		Highest in Barnsley	Highest in Barnsley

#### **ESTATES**





#### Hospitals and community hospitals

Barnsley District Hospital, Gawber Road, Barnsley

Kendray Hospital, Doncaster Road, Barnsley

Mount Vernon Hospital, Mount Vernon Road, Barnsley

#### Other

Barnsley Academy, Farm Road, Barnsley Children's Disability Team

Hilder House, Gawber Road, Barnsley
NHS Barnsley Clinical Commissioning Group Headquarters

Burleigh Court, Burleigh Street, Barnsley Drug and Alocohol Services

Gateway Plaza, Sackville Street Sexual Health Service

Keresforth Centre, Barnsley
Community learning disabilities service

Littleworth Court, Littleworth Lane, Barnsley Community mental health team

Unit 33, Grange Lane Industrial Estate, Stairfoot, Barnsley Community Equipment Store

## **ESTATES**



Property	Services	Facilities	Address
Oaks Park Primary Care	Dr Scargill and Partners (Ashville		Thornton Road, Kendray
Centre	Medical) GP practice		mornton Road, Kendray
Cope Street Surgery	Dr Ravi GP practice		Cope Street
	Dr Walker (The Dove Valley) GP		
The Worsborough Centre	practice, branch of Kakoty GP practice,	Clinical space, community	Powell Street, Worsborough
(LIFT Building)	Children's centre and baby clinic, health	pharmacy and offices	Powell Street, Worsborough
	visitors, midwifery and social services		
Gold Street Surgery	Branch of the Dove Valley GP practice		Gold Street, Barnsley
The Kakoty Practice	Dr Kakoty GP practice		Sheffield Road, Barnsley
Park Grove Surgery	Dr Bridger and Partners		Park Grove, Barnsley
The Grove Medical Practice	Drs Guntamukkala and Vemula (the		Park Grove, Barnsley
The Grove Medical Fractice	Grove Medical) GP practice		raik Glove, Ballisley
Birdwell Medical Centre	Branch of the Grove Medical Practice		Sheffield Road, Birwell
Brampton Health Centre	Branch of the Grove Medical Practice		Cliffe Road, Brampton

#### **ESTATES**



#### Care Home Property | Type | No. of beds | Categories

28 Reginald Road | Nursing | 2 | 65yrs+/65yrs-/MH/PD

Autumn House | Nursing | 41 | MH/D/PD/SI

Bridge House | Residential | 7 | 65 vrs-/MH

Derby House | Residential | 3 | 65 yrs-/MH

Eboracum House | Residential | 18 | 65 yrs + / D

Galtee More | Residential | 28 | D/PD/SI

Highfield Farm | Residential | 11 | 65yrs-/LD Highgrove | Nursing | 67 | 65 yrs+ | 65 yrs-/MH/D

Highstone Mews | Nursing | 60 | 65 yrs+ | 65 yrs- | MH/D

Hunningley Grange | Residential | 36 | 65 yrs+ Low Laithes | Residential | 35 | 65 yrs + /65 yrs - /LD

Neville Court | Nursing | 20 | 65yrs+/65yrs-/MH/D/PD

Oak House | Residential | 6 | LD/PD/SI

Park Cottages | Residential | 12 | LD

Park Grange | Residential | 36 | 65 yrs+

Park House | Residential | 20 | 65 yrs+

Rockley Dene | Residential | 39 | 65 yrs + / D Rockley Dene | Nursing | 34 | 65 yrs+/D

Rosebery House | Residential | 6 | 65yrs-/MH

Shaftsbury House | Residential | 11 | LD

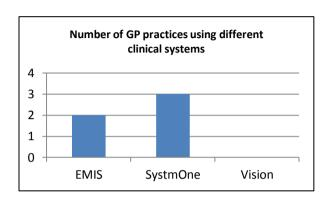
Ward Green Lodge | Residential | 65 | 65 yrs+/D

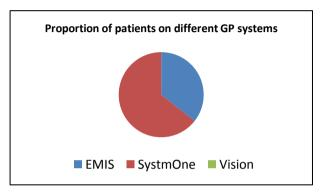
#### **INFORMATION TECHNOLOGY**

Patients accessing GP online services

15.52%

Second lowest in Barnsley





# DATA BY GP PRACTICE



The Kakoty Practice

10.00

15.00

20.00

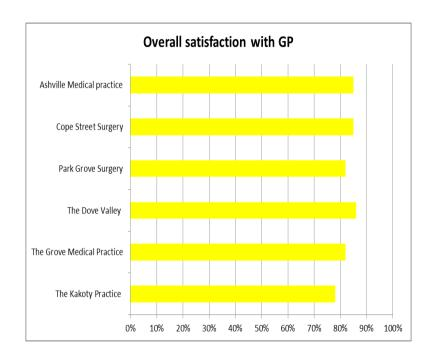
The Kakoty Practice

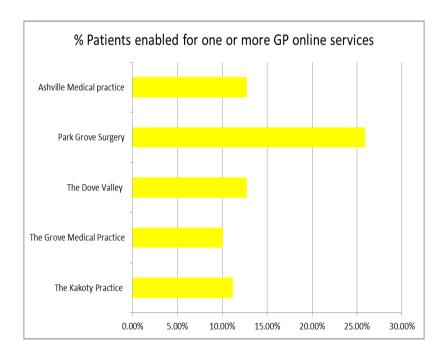
0.00 0.20 0.40 0.60 0.80 1.00 1.20 1.40

The Kakoty Practice

0.00 1.00 2.00 3.00 4.00 5.00 6.00

#### **DATA BY GP PRACTICE**





### **DATA BY GP PRACTICE**

