Locality baseline

NORTH BARNSLEY

Purpose

The locality profiles have been produced to –

- Support shared understanding of the health and care needs and experiences of local people
- Provide insights into how people are currently using health services and their outcomes
- Help to identify opportunities for collaborative working within and across localities

The current profiles are a first attempt to provide meaningful and useful information to inform local planning and delivery. Please tell us how they can be improved.

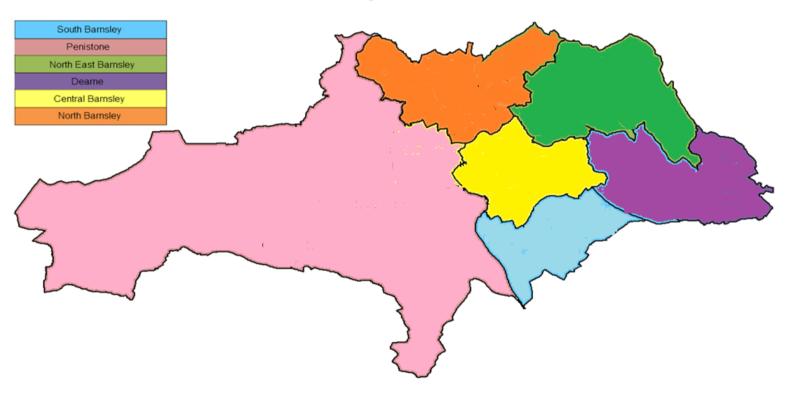
Limitations

• The primary and community care localities are not fully aligned to the local authority area council geographies. For example in Dodworth and Old Town, the main GP providers are part of the Penistone locality whereas the council wards are part of the Central Barnsley area council. Public health data, for example rates of obesity and smoking, is based on council wards whereas the disease prevalence date (QOF) and hospital episode data (SUS) is based on GP registered lists.

Key for tables			
Highlighted	Data based on local	Not highlighted	Data based on GP
	authority population		registered list

 Patient level data is not matched across different health and care providers so provides limited information around how patients use and move through the system as a whole

Barnsley localities



DEMOGRAPHICS

46.5%

Below overall for Barnsley

Data sources

NHS Digital Number of Patients Registered at a GP Practice

ONS mi-year estimate of total resident population 2014

Black and minority ethnic population and pensioners living alone Census 2011

Long term

unemployment, crude rate per 1000 working age population who have been claiming for more than 12 months, NOMIS 2015/16

GCSE Achievement, Department for Education 2013/14 6.9%

Below overall for Barnsley

Patients registered at a GP practice (2017) Resident population (2016) 40.339 43,108 **Council wards GP** practices Darton Health Centre Hillbrow Surgery **Darton West Darton Fast** St George's Medical Centre **Royston Group Practice** St Helens Royston Dr Craven Practice Black and minority ethnic Number of 65vrs+ living alone ■ North Barnsley **England** population 1.8% 32.70% 85yrs+ 65-84yrs Same as overall for Barnsley 25-64yrs Rate of long term 5 GCSEs A to C including maths unemployment and English 16-24yrs

0-15yrs

0.00

10.00

20.00

30.00

% Population

40.00

50.00

60.00

POPULATION HEALTH

Data sources		Penistone	National	Barnsley	General health bad or	Limiting long term illness
Life expectancy at	Life expecta	ncy male 78.1	79.4	78.1	very bad	or disability
Birth, ONS, 2009- 2013	Life expectanc	y female 81.9	83.1	81.6	0.40/	22.70/
General health and	Healthy life expectar	ncy male	63.5	58.4	8.1%	23.7%
limiting long term illness or disability, Census 2011	Health life expectanc	y female	64.8	59.7	Second lowest in Barnsley	Second lowest in Barnsley
Obese children (Year 6), National Child	Obese children (year 6)	Obese adults	Health eat	ing adults	Smoking prevalence (adults)	Diabetes (type 1)
Measurement Programme, HSCIC	20.9%	27.9%	20.	6%	22.7%*	1,707 (7.65%)
2012/13-2013/14		Below Barnsley overall	Second highes	t in Barnsley	Second lowest in Barnsley	
Obese adults, % aged						
16+ with a BMI of 30+ and Health	Learning disabilities	Mental health	Depre	ssion	Dementia	Asthma
eating adults, % aged 16+ that	136 (0.49%)	188 (0.68%)	2,418 (3.71%)	186 (0.67%)	1,682 (6.06%)
consume 5 a day, estimates 2006-2008	Second lowest in Barnsley	Second lowest in Barnsley	Second highes	t in Barnsley	Second lowest in Barnsley	Second highest in Barnsley
PHE						
Smoking prevalence, Annual Population	Hypertension	Atrial fibrillation	Heart f	ailure	Coronary heart disease	COPD
Health Survey, 2016 PHE	4,491 (16.17%)	505 (3.18%)	213 (0	.77%)	1,283 (4.62%)	828 (2.98%)
Prevalence of health	Second highest in Barnsley	Highest in Barnsley	Second lowes	st in Barnsley		Second lowest in Barnsley

Prevalence of health conditions, QOF 2015-16

^{*}Reported by area council rather than wards aligned to CCG localities

CARE QUALITY

Data sources

Overall patient satisfaction, GP patient survey published July 2017

ED attendance, outpatients, electives and emergency admission data, hospital secondary use services (SUS) data 2016-17 calculated using the GP weighted list

Mortality, Standardised Mortality Rate+, ONS, 2010-2014

Overall patient satisfaction with their GP	Overall patient satisfaction with community services
84.17	
Second highest in Barnsley	

ED attendance rate Per 100	Unplanned admissions per 1,000	Care home bed days per hospital admission	Planned hospital admissions per 1,000	Emergency readmission rate
32	102.8	501.2	150.38	24.75
Second highest in Barnsley				Second highest in Barnsley

Unplanned admissions	Unplanned hospital admissions	Unplanned admissions
for CVD per 1,000	for diabetes per 1,000	for COPD per 1,000
7.53	0.61	3.34
	Second lowest in Barnsley	

Under 75 mortality –	Under 75 mortality for	Under 75 mortality -	Deaths from
CHD	 circulatory disease 	cancer	respiratory disease
114.6	110	102.8	128.8
Second lowest in Barnsley	Second lowest in Barnsley	Second lowest in Barnsley	Second lowest in Barnsley

FINANCE

Data sources

Secondary care spend data based on the GP weighted list calculated using, hospital secondary use services (SUS) data 2016-17 Total secondary care spend per patient

£492.19

Second highest in Barnsley

Outpatient spend per patient	Elective spend per patient (inpatient and day case)	Emergency department spend per patient	Emergency admission spend per patient
£137.18	£157.35	£35.08	£162.54
Second highest in Barnsley	Highest in Barnsley	Second highest in Barnsley	

ESTATES



Property	Services	Facilities	Address
Hill Brow Surgery	Barnsley Healthcare Federation GP practice		Longcroft, Mapplewell
High Street Practice	Drs Craven and Czepulkowski GP practice		High Street, Royston
Mapplewell Health Centre	Branch of Dr Balac and Partners GP practice		Darton Lane, Mapplewell
Rotherham Road Med Centre PMS	Dr Tyreman and Partners GP practice		Rotherham Road
Royston Group Practice	Dr Sakhamuri and Partners GP practice		Midland Road, Royston
The Darton Centre (LIFT Building)	Barnsley Connects Contact Centre, adult social care, children's centre and community nursing and therapy	BREAMM excellent design including meet and greet waiting areas, community facilities, physiotherapy suite and offices.	Huddersfield Road
St George's Medical Centre (Athersley/New Lodge LIFT)	Dr Balac and Partners (St George's Medical Centre) GP practice, branch of Park Grove Surgery, community health services, Child and adolescent mental health, family planning, minor surgery and pharmacy.	BREAMM excellent with GP practices, pharmacy, community spaces and a central public area with reception/waiting areas.	Roundhouse Medical Centre, Wakefield Road
Darton Health Centre	Dr Eko GP practice		Church Street, Darton

ESTATES



Care Home Property | Type | No. of beds | Categories

Chapel view | Nursing | 39 | 65 yrs-

Deangate | Nursing | 50 | 65 yrs+/D

Fieldview | Residential | 40 | 65 yrs+

Jubilee Gardens | Residential | 16 | MH

Kexborough House | Residential | 22 | 65 yrs+

Lindhurst Lodge | Residential | 37 | 65yrs+

Mapplewell Manor | Residential | 87 | 65yrs+/D

Oakwood Grange | Residential | 60 | 65 yrs+/D

Riverside | Residential | 50 | 65 yrs+/D



Other property

Linwood House Treatment Centre

Wensley Road, New Lodge

Alcohol rehabilitation

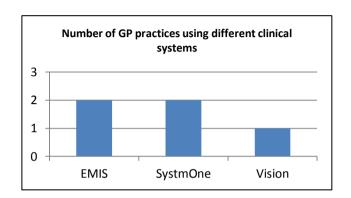
Westmeads Extra Care Housing

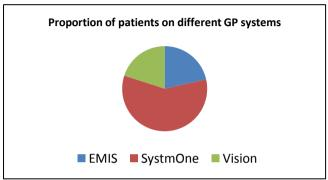
Doles Avenue, Royston

INFORMATION TECHNOLOGY

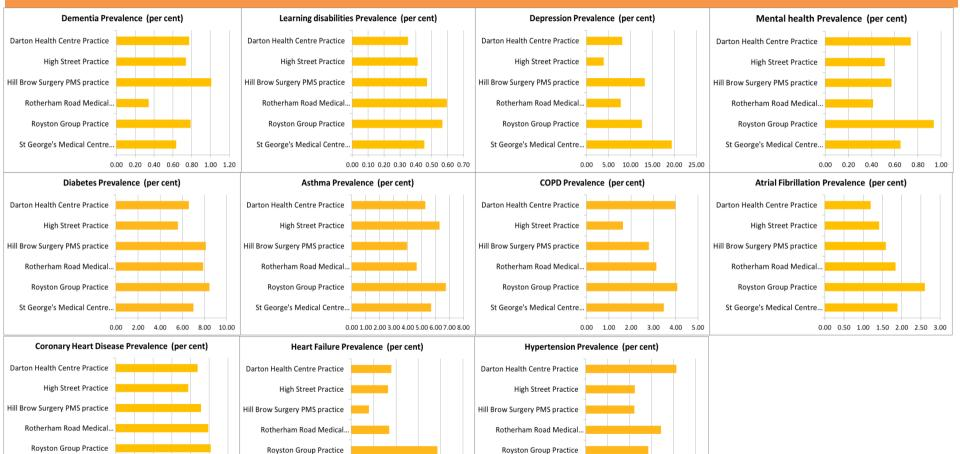
Patients accessing GP online services

18.78%





DATA BY GP PRACTICE



St George's Medical Centre.

0.00 5.00 10.00 15.00 20.00 25.00

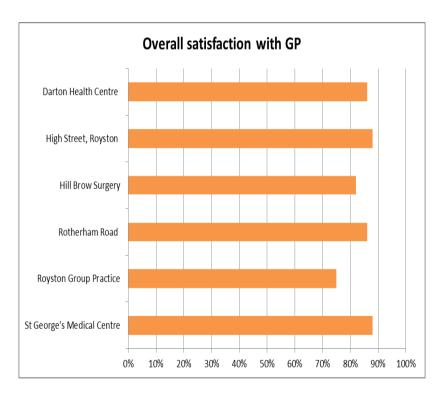
St George's Medical Centre..

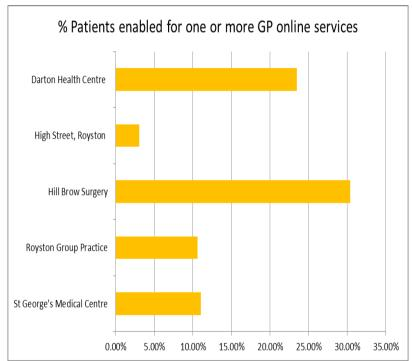
0.00 0.50 1.00 1.50 2.00 2.50

St George's Medical Centre..

0.00 1.00 2.00 3.00 4.00 5.00 6.00

DATA BY GP PRACTICE





DATA BY GP PRACTICE

